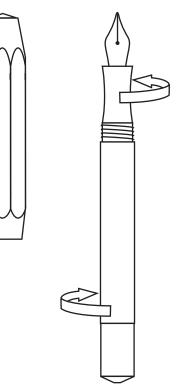
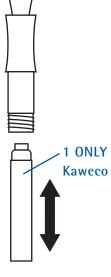
**KAWECO SPORT FOUNTAIN PENS** with ink cartridge

## **Kaweco LILIPUT FOUNTAIN PENS** with ink cartridge

- Kaweco Classic Sport Fountain Pen
- Kaweco ICE Sport Fountain Pen
- Kaweco AL Sport Fountain Pen
- Kaweco AC Sport Fountain Pen
- Kaweco ART Sport Fountain Pen
- Kaweco Luxe Sport Fountain Pen
- Kaweco Liliput Fountain Pen



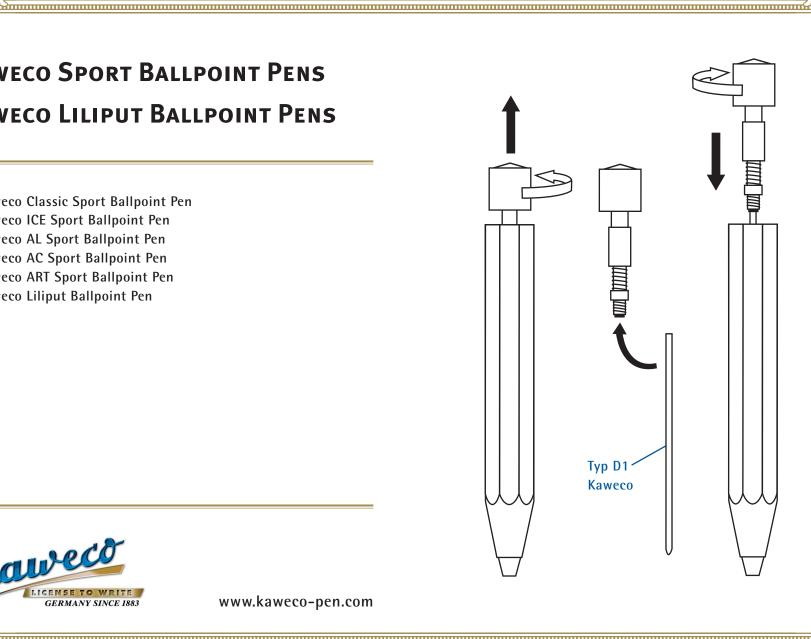




www.kaweco-pen.com

# **KAWECO SPORT BALLPOINT PENS KAWECO LILIPUT BALLPOINT PENS**

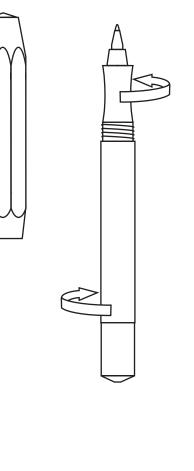
- Kaweco Classic Sport Ballpoint Pen
- Kaweco ICE Sport Ballpoint Pen •
- Kaweco AL Sport Ballpoint Pen •
- Kaweco AC Sport Ballpoint Pen
- Kaweco ART Sport Ballpoint Pen ٠
- Kaweco Liliput Ballpoint Pen





### **KAWECO SPORT INKROLLER PENS** with ink cartridge

- Kaweco Classic Sport Inkroller Pen
- Kaweco ICE Sport Inkroller Pen



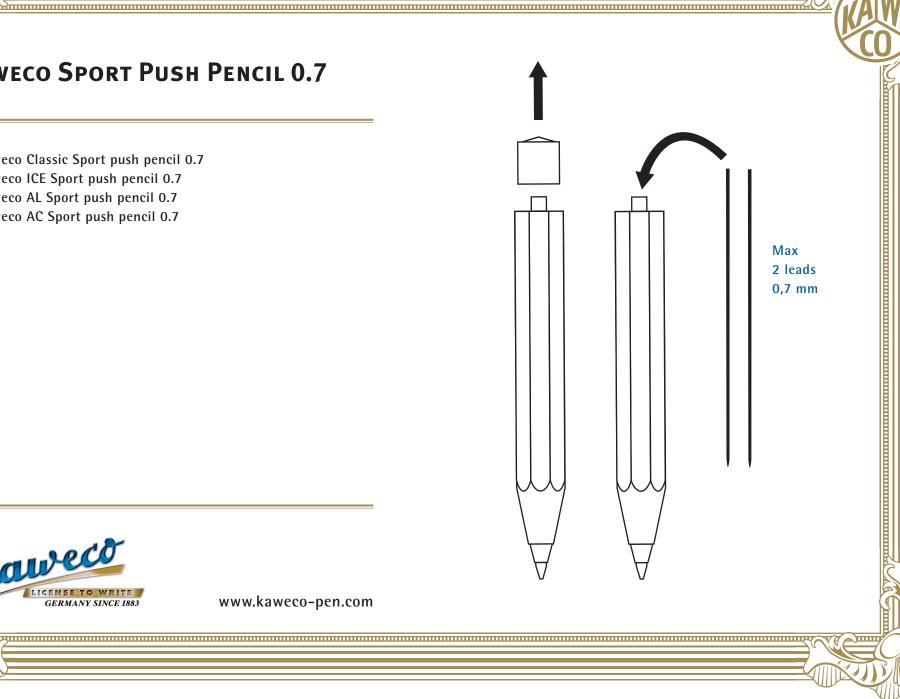




www.kaweco-pen.com

#### **KAWECO SPORT PUSH PENCIL 0.7**

- Kaweco Classic Sport push pencil 0.7
- Kaweco ICE Sport push pencil 0.7
- Kaweco AL Sport push pencil 0.7
- Kaweco AC Sport push pencil 0.7





## KAWECO SPORT CLUTCH PENCIL 3.2 KAWECO SKETCH UP CLUTCH PENCIL 5.6

- Kaweco Classic Sport clutch pencil 3.2
- Kaweco ICE Sport clutch pencil 3.2
- Kaweco Sketch up Softfeeling clutch pencil 5.6
- Kaweco Sketch up Aeryl clutch pencil 5.6
- Kaweco Sketch up ALWrite clutch pencil 5.6
- Kaweco Sketch up long metal clutch pencil 5.6




www.kaweco-pen.com

1 lead 3.2/5.6

ONLY

## **Kaweco Fountain Pen** with ink cartridge or converter

- Kaweco Student Fountain pen
- Kaweco DIA Fountain Pen
- Kaweco Allrounder Fountain Pen
- Kaweco Elite Fountain Pen
- Kaweco Special Fountain Pen






www.kaweco-pen.com

### **KAWECO ROLLER** with refill

- Kaweco Student Roller
- Kaweco DIA Roller ٠

TTTT (

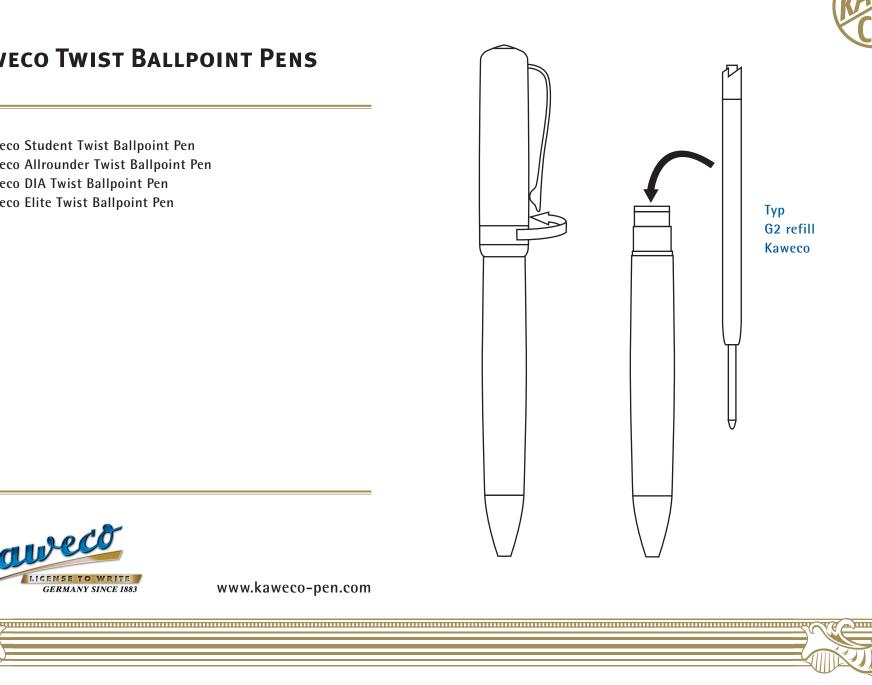
- Kaweco Allrounder Roller
- Kaweco Elite Roller





#### **KAWECO TWIST BALLPOINT PENS**

- Kaweco Student Twist Ballpoint Pen
- Kaweco Allrounder Twist Ballpoint Pen
- Kaweco DIA Twist Ballpoint Pen
- Kaweco Elite Twist Ballpoint Pen






www.kaweco-pen.com

#### **KAWECO TWIST PENCILS**

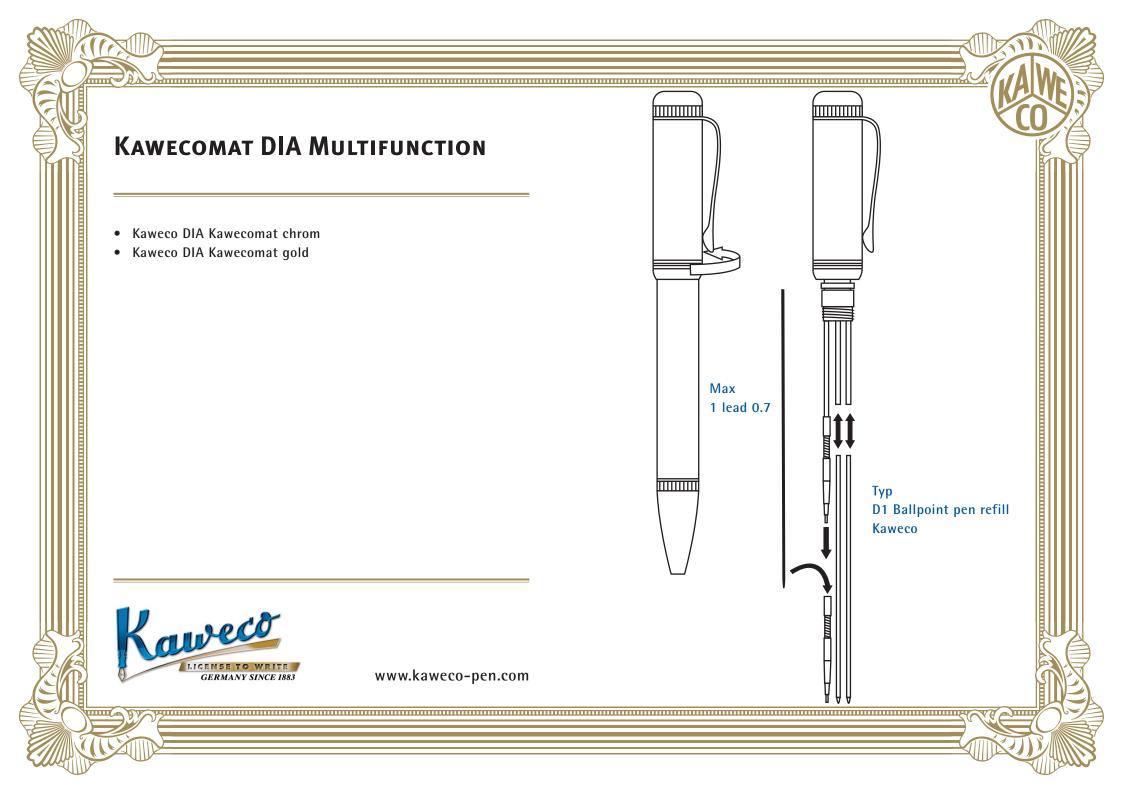
• Kaweco DIA Twist Pencil 0.7

TTTT (

• Kaweco Elite Twist Pencil 0.7

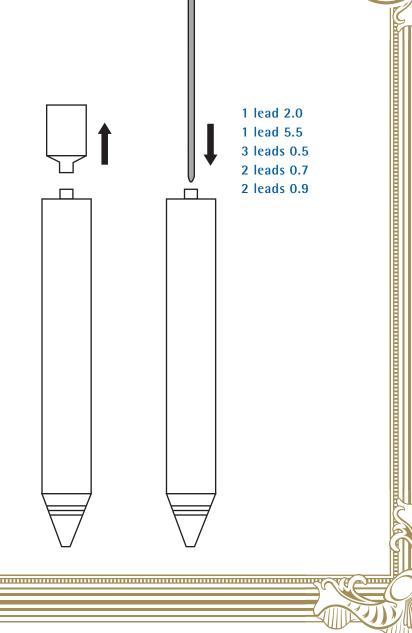






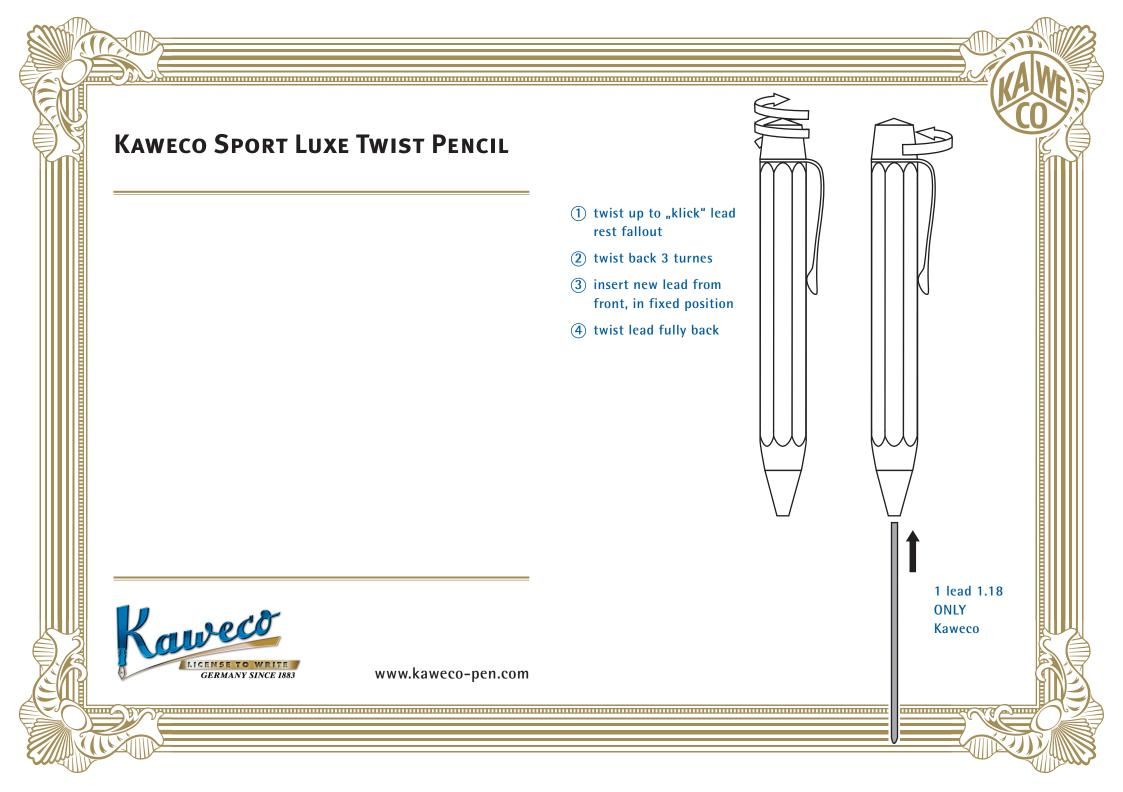
#### Kaweco Sketch up Push Pencils


- Kaweco Sketch up acryl 2.0
- Kaweco Sketch up Softfeeling 2.0
- Kaweco Sketch up ALWrite 2.0
- Kaweco Sketch up Classic 5.5







www.kaweco-pen.com



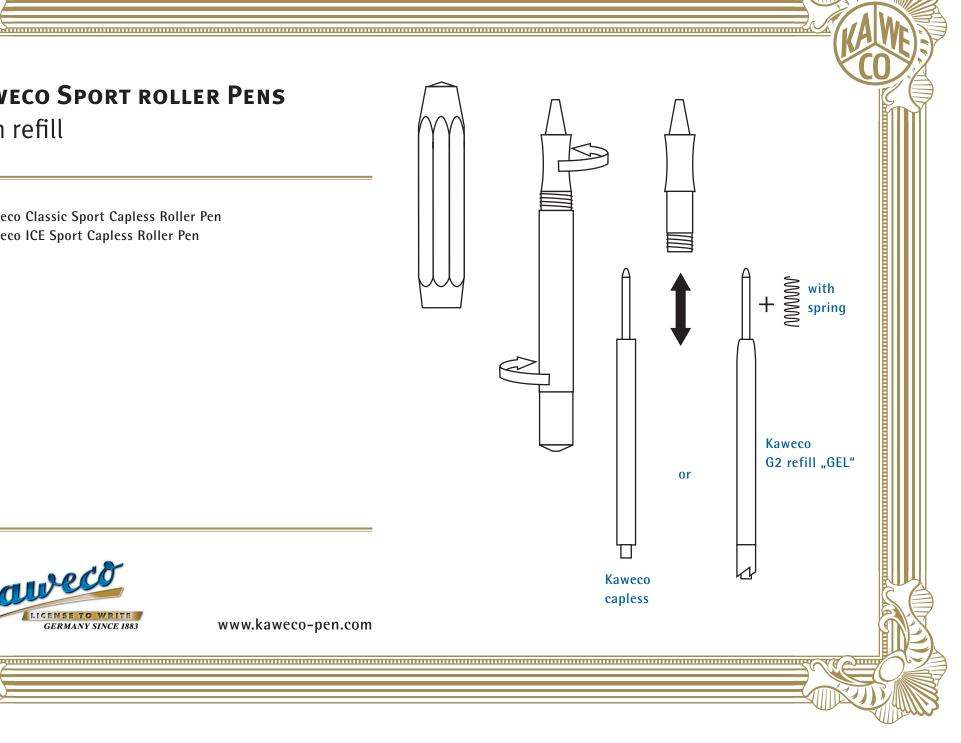






### **KAWECO SPORT ROLLER PENS** with refill

- Kaweco Classic Sport Capless Roller Pen
- Kaweco ICE Sport Capless Roller Pen





#### **KAWECO SPORT FOUNTAIN PENS** with squeeze converter

- Kaweco Classic Sport Fountain Pen
- Kaweco ICE Sport Fountain Pen
- Kaweco AL Sport Fountain Pen
- Kaweco AC Sport Fountain Pen
- Kaweco ART Sport Fountain Pen
- Kaweco Luxe Sport Fountain Pen
- 1. Dip the entire nib and feed into the ink
- 2. Squeeze and release, keep the nib submerged
- 3. Wait a few seconds
- 4. Squeeze and release again, keeping the nib submerged. You probably want to squeeze 3-4 times.
- 5. After the third or fourth waiting of a few seconds, remove the nib and wipe with a paper towel.
- 6. Write.



www.kaweco-pen.com

squeeze

converter

PRESS 3/4 times

Ink